# For Residential and Commercial Applications

Job Name	Contractor
Job Location	Approval
Engineer	Contractor's P.O. No.
Approval	Representative

# **HeatMatrix**<sup>™</sup>

# WarmWire® Uncoupling Membrane

HeatMatrix simplifies WarmWire installation while providing vapor management, crack isolation, and waterproofing. The channels between the raised shapes on the membrane are designed to secure WarmWire in increments of approximately 3" (76 mm). Optionally, wire spacing can alternate between 2 and 3 shapes for a higher heat output, or between 3 and 4 shapes for a lower output. Channels that run beneath the membrane provide a path for moisture/vapor pressure to dissipate, making HeatMatrix a good choice for below-grade installation on concrete. The non-woven fleece layer below the membrane reduces sheer stress caused by movement in the substrate. For areas exposed to surface water, HeatMatrix joints should be sealed using HeatMatrix joint strip.

# **Specifications**

opcomoditions.				
Literature	IOM-ST-HeatMatrix			
Material	Polypropylene			
Height	0.24" (6 mm)			
Roll size	49.2' roll length by 3.28' roll width (15 m x 1 m)			
Roll weight	12 lbs (5.5 kg)			
Working temperature	-10°C to 60°C (14°F to 140°F)			

## **Features**

- Fast WarmWire installation
- Water proofing
- · Sheer stress control
- Vapor management
- Low profile

#### Certifications

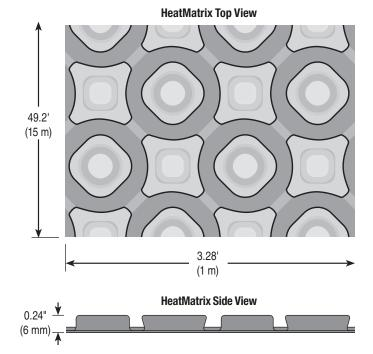
ASTM Standard C627 Robinson Floor Test

Report	Substrate	Joist Spacing	Tile	Rating
TCNA-036-16	0SB	16" (406 mm) o.c.	12" x 12" (305 x 305	Light
			mm) porcelain	

- Meets the requirements for uncoupling, substrate crack isolation, point load, and mold resistance in ANSI A118.12 American National Standard Specifications for Crack Isolation Membranes for Thin-Set Ceramic Tile and Dimension Stone Installation.
- ANSI A118.12, Section 5.1.3, Uncoupling Membrane minimum 50 PSI seven day shear strength.

## **A** CAUTION

This Engineering Sheet is not intended to provide full installation instructions and safety information. In order to avoid property damage or injury, please refer to the complete installation manual and product safety information provided with the product.



## Plywood or exterior grade OSB substrate requirements:

- . Sound, dry and free of dust and debris
- Meets or exceeds the tile manufacturers recommendations
- 16" (406 mm) o.c. joist spacing, minimum subfloor thickness: 5/8" (16 mm)
- 19.2" (488 mm) o.c. joist spacing, minimum subfloor thickness: 3/4" (19 mm)
- 24" (610 mm) o.c. joist spacing, minimum subfloor thickness: double layer 3/4" + 3/8" (19 + 10 mm)

## **Concrete substrate requirements:**

• Slab must be fully cured and free of dust and debris

#### **Bonding HeatMatrix to substrate:**

· Polymer modified thin-set mortar

## Bonding tile or stone to HeatMatrix:

- Use a polymer modified or non-modified thin-set mortar as recommended by the tile manufacturer.
- For porcelain, a polymer modified thin set is typically recommended.

Product Options					
Qty	Description	Order#	Model#		
	HeatMatrix 161 ft <sup>2</sup>	81019454	8006GRY161-ST		
	HeatMatrix 40 ft <sup>2</sup>	81019455	8006GRY40-ST		
	HeatMatrix joint strip	81019457	8006HJS - ST		

SunTouch product specifications in U.S. customary units and metric are approximate and are provided for reference only. For precise measurements, please contact SunTouch Technical Service. SunTouch reserves the right to change or modify product design, construction, specifications, or materials without prior notice and without incurring any obligation to make such changes and modifications on SunTouch products previously or subsequently sold.

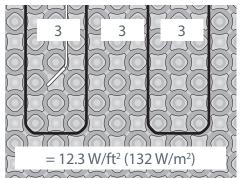


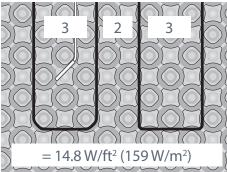



# **HeatMatrix Installation Examples**

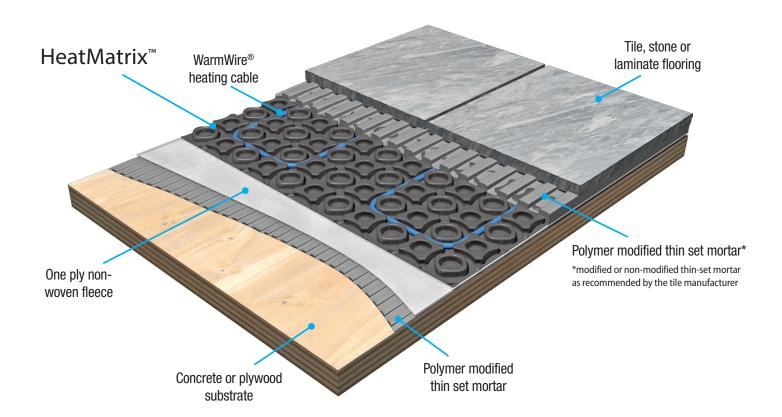
# WarmWire spacing:

- Install WarmWire with 3 shapes in-between each row for approx. 12.3 W/ft² (132 W/m²) heat output (standard spacing)
- Alternate between 3 shapes and 2 for a higher heat output of 14.8 W/ft² (159 W/m²)
- Alternate between 3 shapes and 4 for a lower heat output of 10.6 W/ft<sup>2</sup> (114 W/m<sup>2</sup>)











A WATTS Brand

Available at: 888-470-2757